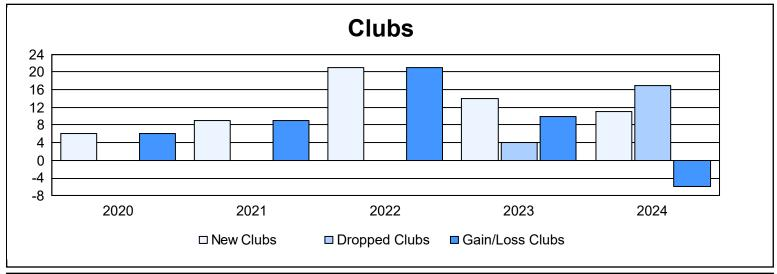
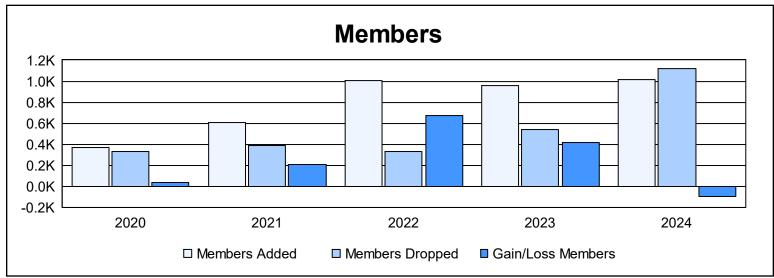
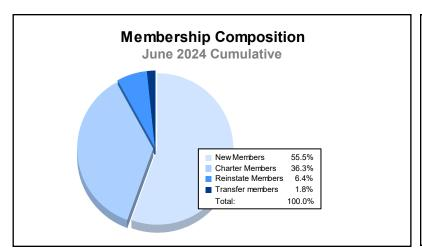
District 322 F

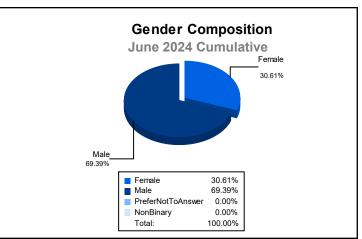
As of June 2024 Cumulative

Year	New Clubs	Dropped Clubs	Gain/ Loss Clubs	New Members	Charter Members	Reinstate Members	Transfer Members	Total Member Added	Total Members Dropped	Gain/ Loss Members
2019-2020	6	0	6	174	163	29	7	373	335	38
2020-2021	9	0	9	331	259	9	4	603	392	211
2021-2022	21	0	21	449	543	5	6	1,003	332	671
2022-2023	14	4	10	502	401	54	0	957	541	416
2023-2024	11	17	-6	566	370	65	18	1,019	1,117	-98
Average	12	4	8	404	347	32	7	791	543	248









MBR0065 Page 2 of 2 9/11/2024 1:37:29PM